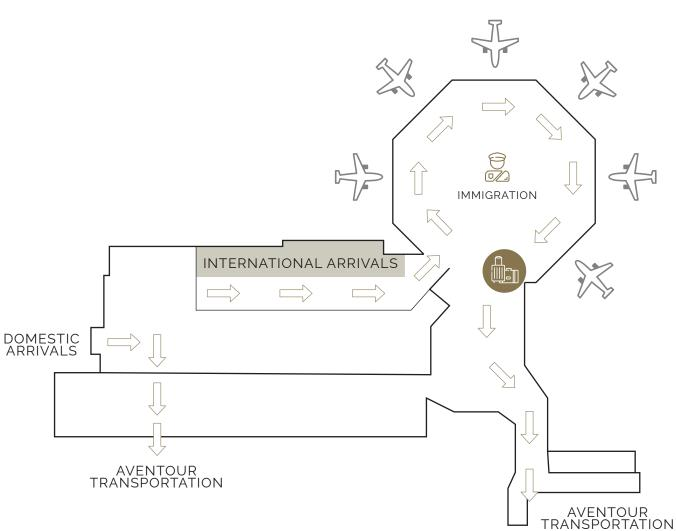


Navigating the Airport to Find Your Transportation

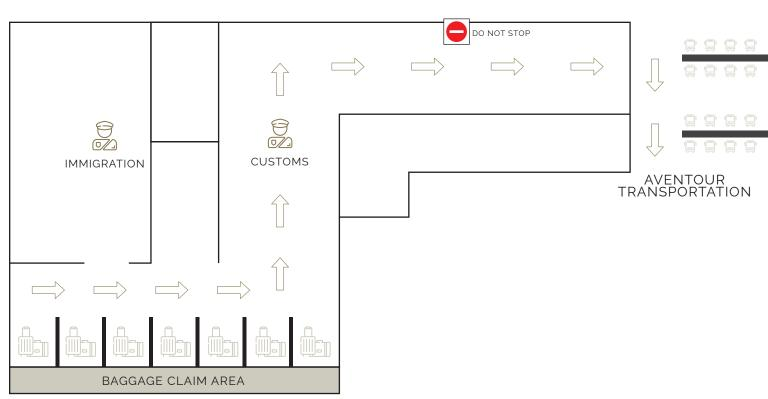
Our goal is to make your vacation experience as extraordinary as possible throughout all stages of your vacation. From the moment you land in your vacation destination's city we want you to feel relaxed and ready to have fun. In order to help you do so, we have compiled a list of graphics and instructions about how to best navigate the airport so that you can navigate the airport and find your shuttle transportation with ease. Please read along so that your next airport experience in Mexico is a breeze.

In all cities, once you claim your luggage you will then need to go through customs. Once you clear customs, you can proceed to navigate out of the airport and to your pre-arranged shuttle transportation as outlined in the corresponding graphics. Please note that the shuttle companies for all regions are stationed at the airport. You must check-in with them to receive your transportation.

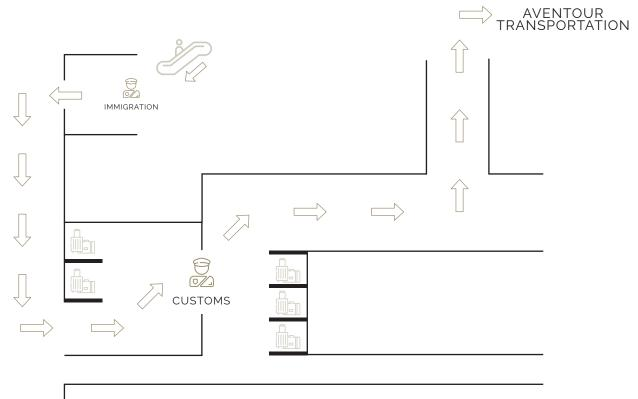
Cancun International Airport Terminal 2



Cancun International Airport Terminal 3



Cancun International Airport Terminal 4





outside the airport.

An Aventour representative wearing a pink shirt will be ready to offer you their transportation service.